













Fixed castor:

FPPM 1251 1000



## Technical data

Diameter		125 mm
Wheel width		37.5 mm
Hub length		45 mm
Height		156 mm
Offset		41 mm
Wheel axle diameter		15 mm
Top plate dimensions		105 x 85 mm
Top plate hole diameter		9.6 mm
Dist. between holes		80 x 60 mm
Brake swivel radius		138 mm
Load capacity		100 kg
Weight		0.9 kg

## Technical description

Rigid fork of zinc-coated sheet steel



## Wheel

Polypropylene wheel with black rubber tyre (Shore A 85) and plain bearing